

How to order quickly?

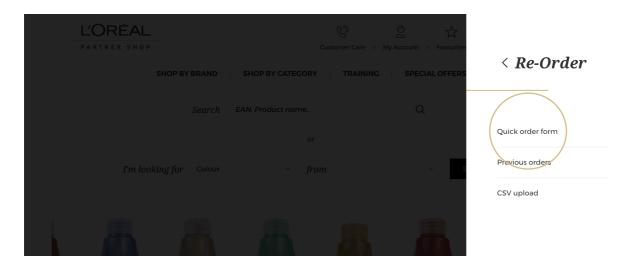
To meet the needs of professional, we developed several ways to place an order quickly. The 2 ways are to place an order through the quick order form or from a CSV upload.

01 — YOU WANT TO PLACE AN ORDER THROUGH THE QUICK ORDER FORM

On any page, click on 'Reorder' in the header, a lateral layer will be displayed.

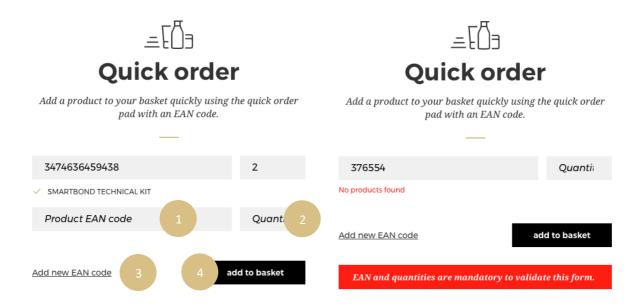


Then, you must click on 'Quick order form' to be redirected to the corresponding landed page.

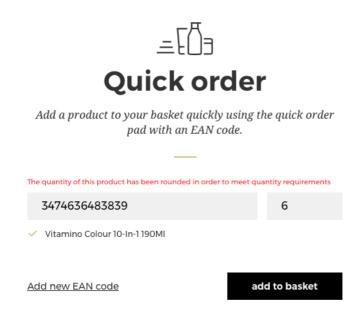


Enter a product EAN code (1) and a quantity (2) and repeat these two steps as necessary by clicking on the link 'Add new EAN code' (3). Finally, click on the "Add to basket" button

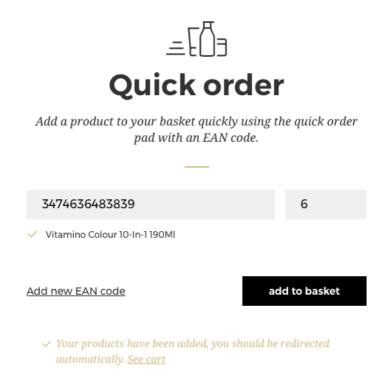
If you enter an incorrect EAN, an error message will be displayed. If you do not know where to find this Product EAN code, you will find this information in the 'Product' user guide following the link.



If you enter a wrong quantity, an error message will be displayed and the quantity will be automatically rounded to meet quantity requirements. Indeed, some products are only sold by minimum of 3 or 5 items.



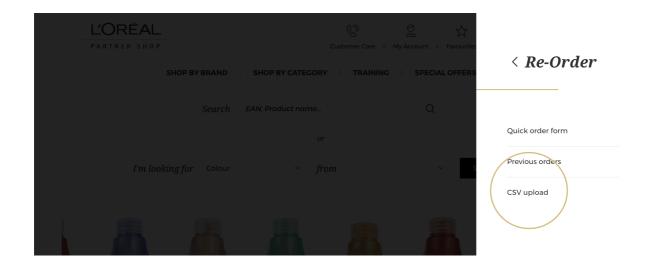
A message will be displayed to confirm your product has been added to your basket and you will be redirected on the basket page. Then process to checkout using the method outlined in the 'How to checkout?' user guide following the link.



02 — YOU WANT TO PLACE AN ORDER FORM A CSV UPLOAD



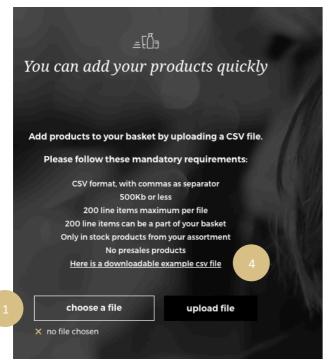
Then, you must click on 'CSV upload' to be redirected to the corresponding landed page.

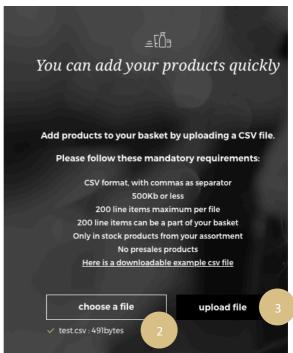


Click on 'choose a file' (1), select on your desktop the CSV file you want to upload. If your file is correctly imported, a message will be displayed (2), click on 'upload file' (3) and you will be redirected to your basket with your added products.

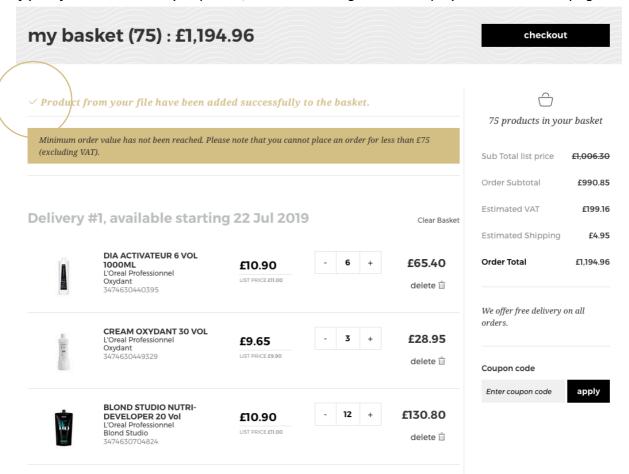
Then process to checkout using the method outlined in the 'How to checkout?' user guide following the link.

A csv file template is available. We recommend downloading it by clicking on the link "Here is a downloadable example csv file" (4) to be sure your file meets the mandatory requirements.





If your file is not correctly imported, an error message will be displayed on the basket page



If your file is not correctly imported, an error message will be displayed on the basket page

0 products from your file have been added to the cart.
Some products could not be added because the requirements were not respected:
3474630698840, 3474630613713, 670281090122, WRONG-EAN, 3474636523894
See requirements

If you have any questions about this user guide, do not hesitate to contact us by phone, by email or your personal contact following this link.